

SPORT PICTOGRAMS MANUAL

Lillehammer 2016 Winter Youth Olympic Games

INDEX

3	THE PRIMARY SPORT PICTOGRAMS Without description With description
5	THE SECONDARY SPORT PICTOGRAMS Without description With description
7	COLOUR & TYPOGRAPHY
8	THE SPORT PICTOGRAMS, DECORATIVE USE For decorative purposes, without description and fram Examples and restrictions
10	CLEAR SPACE REQUIREMENTS
11	MINIMUM SIZES
12	RESTRICTIONS

THE PRIMARY SPORT PICTOGRAMS

WHITE ON GREY BACKGROUND, WITHOUT DESCRIPTION

Complete set of Lillehammer 2016 Winter Youth Olympic Games Sport Pictograms (total: 15)































THE PRIMARY SPORT PICTOGRAMS

WHITE ON GREY BACKGROUND, WITH DESCRIPTION

Complete set of Lillehammer 2016 Winter Youth Olympic Games Sport Pictograms (total: 15)































SPEED SKATING

THE SECONDARY SPORT PICTOGRAMS

BLACK ON WHITE BACKGROUND, WITHOUT DESCRIPTION

Complete set of Lillehammer 2012 Winter Youth Olympic Games Sport Pictograms (total: 15)
































THE SECONDARY SPORT PICTOGRAMS

BLACK ON WHITE BACKGROUND, WITH DESCRIPTION

Complete set of Lillehammer 2016 Winter Youth Olympic Games Sport Pictograms (total: 15)














FIGURE SKATING











SPEED SKATING









SPEED SKATING

COLOUR & TYPOGRAPHY





CMYK 0, 0, 0, 0 RGB 255, 255, 255



CMYK 5, 10, 0, 85 RGB 71, 86, 70

THE PRIMARY SPORT PICTOGRAMS

White on grey background. For this colour combination two sets of pictograms are provided; one with English descriptor, and one without. The descriptor uses the Lillehammer 2016 Youth Olympic Games corporate font face displayed in capital letters. The descriptor should not be altered in any way.







CMYK 0, 0, 0, 0 RGB 255, 255, 255

THE SECONDARY SPORT PICTOGRAMS

Black on white background. For this colour combination two sets of pictograms are provided; one with English descriptor, and one without. The descriptor uses the Lillehammer 2016 Youth Olympic Games corporate font face displayed in capital letters. The descriptor should not be altered in any way.

THE SPORT PICTOGRAMS, DECORATIVE USE

FOR DECORATIVE PURPOSES, WITHOUT DESCRIPTION AND FRAME

Complete set of Lillehammer 2016 Winter Youth Olympic Games Sport Pictograms (total: 15).
































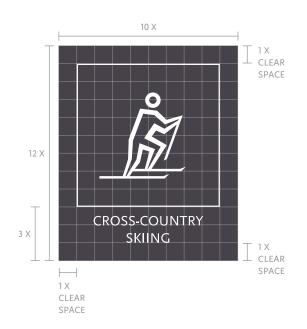
THE SPORT PICTOGRAMS, DECORATIVE USE

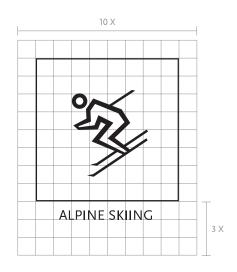
EXAMPLES AND RESTRICTIONS



For decorative purposes, the sport pictograms may be used without the border. The pictograms should only be used in white, however the background colour may vary. Merchandise, posters, sportswear and the field of play are examples of surfaces where this use might be considered.

CLEAR SPACE REQUIREMENTS

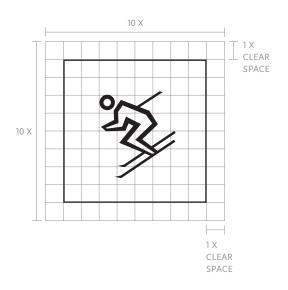


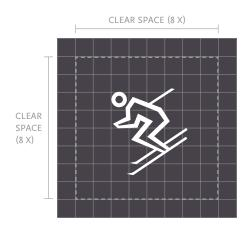


To guarantee the legibility and integrity of the sport pictograms, a minimum distance from other graphics (clear space) must be respected. It is recommended to use more than the minimum clear space stated around the sport pictogram. The intention is to avoid overcrowding and to optimise impact and prominence.

The clear space around *The Primary Sport Pictograms* and *The Secondary Sport Pictograms* is X. «X» is a basic unit of measurement. Please note that the space occupied by sport pictograms with descriptors are always the same (12x high, 10x wide). The sport pictograms can be placed in any position as long as the clear space requirements are met.

The clear space required for *The Sport Pictograms, Decorative Use* is equal to the border on the primary sport pictograms.





MINIMUM SIZES





WITH DESCRIPTION

For both colour variations, the minimum size for the basic form is 15 mm in width.





WITHOUT DESCRIPTION

For both colour variations, the minimum size for the basic form is 7 mm in width.



DECORATIVE USE

For the sport pictograms including clear space, the minimum size is 7 mm in width.

RESTRICTIONS

This page shows some examples of how the sport pictograms should not be used.



Do not distort or change the proportions in any way.



Do not alter the colours.



Do not tilt at any angle.



Do not place on other backgrounds than the specified colour(s).



Do not use transparency.



Do not crop any part of the pictograms.



Do not use drop shadows or any other effects.



Do not change or move the typography.